

Hoteles City Express Announces Fourth Quarter 2019 Results

Mexico City, February 12th, 2020 – Hoteles City Express S.A.B. de C.V. (BMV: HCITY) ("Hoteles City Express" or "the Company"), announced today its results for the fourth quarter of 2019 ("4Q19"). All accounting figures have been prepared in accordance with International Financial Reporting Standards ("IFRS"), except where noted, and are presented in Mexican Pesos ("\$")

Financial and Operating Highlights (4Q19)

- At the Chain level, the Average Daily Rate ("ADR") increased by 3.9% and the Revenue Per Available Room ("RevPAR") increased by 0.1% compared to 4Q18, reaching \$1,038 and \$596 respectively. The Chain's occupancy rate in 4Q19 was 57.4%.
- Total revenues were \$816.9 million, an increase of 8.7% compared to the same quarter in 2018, mainly due to an increase in the number of Occupied Room Nights at the Chain level and to a higher ADR.
- Operating income reached \$142.8 million in 4Q19, 21.2% less than the same quarter in 2018. This was due to an increase of 17.8% in total costs and expenses in a year over year basis.
- EBITDA and Adjusted EBITDA reached \$268.9 million and \$275.3 million, a 2.9% and 4.1% year over year growth, respectively. EBITDA and Adjusted EBITDA margins for the period were 32.9% and 33.7%, respectively.
- Net income for the period was \$22.5 million.
- At the end of the quarter, the Chain was operating 152 hotels, an increase of 4 new units compared to the 148 hotels in 4Q18. The number of rooms in operation during the 4Q19 was 17,227, an increase of 2.6% compared to 16,789 at the end of the 4Q18.



CONTACTOS DE RELACIÓN CON INVERSIONISTAS:

Héctor Vázquez Finanzas Corporativas y Relación con Inversionistas Tel: + (5255) 5249 8067 E-mail: hvazquez@hotelescity.com

Ana María Ybarra Miranda IR Tel: +52 55 3660 4037 E-mail: ana.ybarra@miranda-ir.com



Operating and Financial Highlights	4Q19	4Q18	4Q19 vs 4Q18 % Change	12M19	12M18	12M19 vs 12M18 % Change
Operating Statistics for the Chain						
Number of Hotels at the End of the Period	152	148	2.7%	152	148	2.7%
Number of Rooms at the End of the Period	17,227	16,789	2.6%	17,227	16,789	2.6%
Number of Installed Room Nights	1,582,644	1,478,762	7.0%	6,239,759	5,716,397	9.2%
Number of Occupied Room Nights	908,133	880,794	3.1%	3,549,451	3,421,509	3.7%
Average Occupancy Rate (%)	57.4%	59.6%	-218 bps	56.9%	59.9%	-297 bps
ADR(\$)	1,038	1,000	3.9%	1,023	979	4.6%
RevPAR(\$)	596	595	0.1%	582	586	-0.6%
Consolidated Financial Information (Thousar	nds of Pesos)					
Total Revenues	816,943	751,506	8.7%	3,150,624	2,887,502	9.1%
Operating Income	142,829	181,353	-21.2%	520,678	630,801	-17.5%
Operating Income Margin	17.5%	24.1%	-665 bps	16.5%	21.8%	-532 bps
Adjusted EBITDA	275,259	264,397	4.1%	995,565	1,000,836	-0.5%
Adjusted EBITDA Margin (%)	33.7%	35.2%	-149 bps	31.6%	34.7%	-306 bps
EBITDA	268,907	261,243	2.9%	982,357	992,060	-1.0%
EBITDA Margin (%)	32.9%	34.8%	-185 bps	31.2%	34.4%	-318 bps
Net Income	22,510	102,859	-78.1%	65,213	279,696	-76.7%
Net Income Margin (%)	2.8%	13.7%	-1,093 bps	2.1%	9.7%	-762 bps

Adjusted EBITDA = operating profit + depreciation + amortization + non-recurring expenses (pre-opening expenses for new hotels).

Page **2** of **23**

cityexpress. junior





Comments from Mr. Luis Barrios, CEO of Hoteles City Express:

"The fourth quarter 2019 results were achieved in a period of stagnant economic growth and financial market uncertainty. In addition, external factors such as the USMCA approval process as well as Brexit exacerbated unpredictability. Nevertheless, through the prudent implementation of a strategy focused on a strong operating model and geographical diversification, we maintained our position as the country's leading limited services chain.

We continue to witness a pragmatic approach to macroeconomic policy from the federal administration, which has helped stabilize financial markets, and is expected to generate higher investor confidence over time. Due to the above, and in large part to the Company's positioning throughout the different market segments, we anticipate a solid start of 2020.

Within this volatile environment, our hotel portfolio has proven its resilience in achieving favorable results. This was most evident in the south and southeastern regions of the country, mainly due to signs of a recovery of the Energy, Petrochemical and Export Corridor. The southeast also benefitted from the holiday season, with an increased number of conventions compared to previous quarters. This quarter, the northeastern and northwestern regions of the country registered moderate performance. This was due to a reduced number of available rooms as a result of renovations. The latter, mainly affected Tijuana, Mexicali and Hermosillo but lays the ground for improving profitability and fulfilling the brand commitment that characterizes us.

At the Chain level, total revenue of the portfolio increased by 8.7% year over year due to commercial efforts as well as the continuous empowerment of employees at all levels of the organization. Similarly, the company's productivity, measured through Adjusted EBITDA, increased by 4.1% when compared to the same period of the previous year, despite a higher density per Occupied Room Night (which increased 6.0% when compared to the same quarter of the previous year).

This quarter, the Company has saved more than 18.0% in energy costs thanks to the commencement of our Clean Energy Supply Contract for our fully owned, co-invested and leased hotels.

During 2019, more than 400 new rooms became operational, reaching a total of 152 hotels and 17,227 rooms. By 2020, we expect the opening of 13 additional hotels, primarily through management and franchise agreements. It is worth noting that due to our experience and the modularity of our hotel development, by the end of the year we expect that our Chain will have more than doubled in size since our IPO. This figure refers to the number of hotels, the number of rooms installed and the number of rooms in operation. Additionally, we currently have a pipeline of more than 30 projects representing an investment opportunity of \$1,913 million pesos.





Page **3** of **23**



Lastly, we are convinced that the relaunch of FSTAY is a key strategic alternative for our investors, and we are prepared for a rapid launch as soon as the market opens up. Today, more than ever, we are committed to offering investors one of the best growth opportunities in Mexico and Latin America."

Page **4** of **23**

Junior

cityexpress

CITY CENTRO

city express Suites.

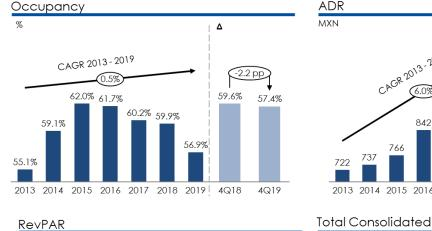
CITY EXPRESS PLUS,

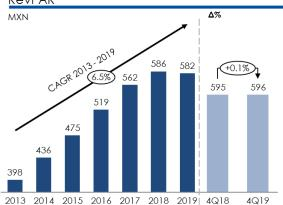


cityexpress hoteles

Operating Statistics: Hotel Chain

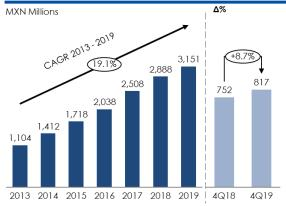
As a result of the continuous growth of our portfolio in conjunction with signs of market softness in certain locations, the occupancy of the Chain decreased by 2.2 percentage points, when compared to 4Q18, reaching a 57.4% occupancy level. Conversely, the ADR grew by 3.9%, leading to a RevPAR increase of 0.1% at the Chain level.





Δ% CAGR 2013-2019 +3.9% 1,023 979 1,038 1,000 6.0% 934 2016 2017 2018 2019 4Q18 4Q19

Total Consolidated Revenues



Page 5 of 23

iunioı

cityexpress

CITY CENTRO

CITY EXPRESS Suites.

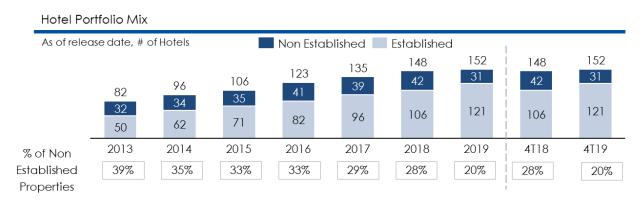
CITY EXPRESS PLUS.



cityexpress. hoteles

Operating Statistics: Established Hotels

In order to adequately compare its hotels with similar maturity periods, Hoteles City Express defines as "Established Hotels" those hotels that, on a given date, have been in operation for a period of at least 36 months. Once hotels have reached the third anniversary of their opening date, they have usually achieved their stabilized cycle, although this does not mean that these hotels cannot reach higher levels of Occupancy and ADR thereafter. Similarly, hotels classified as "Non-established" are those that have less than 36 months of operation on a given date and, consequently, are in a phase of market penetration, with greater potential for gains in RevPAR.



At the end of 4Q19 the Chain had 121 Established Hotels and 31 Non-Established Hotels.

Established Hotels	4Q19	4Q18	Change 4Q19 vs 4Q18
Hotels	121	106	14.2%
Rooms	13,623	11,924	14.2%
Occupancy	60.0%	62.3%	-240 bps
ADR (\$)	1011	977	3.4%
RevPAR (\$)	607	609	-0.4%

The occupancy of this portfolio closed at 60.0%, a decrease of 2.4 percentage points compared to the same period last year. This was mainly due to a decrease in available rooms due to renovations, which are being carried out with the aim of maximizing the profitability of these properties. The ADR growth for this hotel portfolio was 3.4% and the RevPAR decreased by 0.4% during the period.









Page 6 of 23

Results by Business Segment (Non-IFRS figures)

Hoteles City Express reports under IFRS. Certain revenues and inter-company expenses are therefore eliminated during the consolidation process, primarily management fees and franchise royalties of hotels that are owned, co-owned and leased.

Revenues by Segment (Thousands of Pesos)	4Q19	4Q18	4Q19 vs 4Q18 % Change	12M19	12M18	12M19 vs 12M18 % Change
Hotel Operation	772,318	697,033	10.8%	2,966,411	2,694,866	10.1%
Hotel Management	228,445	229,143	-0.3%	846,625	827,927	2.3%
Total	1,000,763	926,175	8.1%	3,813,036	3,522,793	8.2%

During the quarter, the Hotel Operations segment revenue increased by 10.8% from \$697.0 million in 4Q18 to \$772.3 million in 4Q19, due to the increase in Occupied Room Nights and a 3.9% increase in ADR.

Hotel Management Revenue decreased 0.3%, from \$229.1 million in 4Q18 to \$228.5 million in 4Q19.

Total Combined Segment Revenue increased 8.1%, from \$926.2 million in 4Q18 to \$1,00.8 million in 4Q19.

To demonstrate the potential of the Company's hotel inventory, Hoteles City Express publishes the results of the "FSTAY Portfolio" which includes the performance of 42 hotels that are 100% owned by the Company and which began operations before December 31, 2015. These hotels have performance characteristics similar to those expected after the ramp-up phase.

Below is a breakdown of non-IFRS results by portfolio type and business segment.

CITY CENTRO









Page 7 of 23



Summary of Non IFRS Financial Metrics 4Q19	FSTAY Portfolio	Non FSTAY Portfolio	Total Hotel Operation	Hotel Management	Non IFRS Total	IFRS Eliminations	Total IFRS
Hotels	42	71	113	152	152		152
Rooms	4,980	8,049	13,029	17,227	17,227		17,227
Occupancy	61.6%	54.6%	57.3%	57.4%	57.4%		57.4%
ADR	1,064	1,049	1,055	1,038	1,038		1,038
RevPAR	656	573	604	596	596		596
Total Revenues	314,017	458.300	772,318	228,445	1.000.763	(183,821)	816.943
General Costs and Expenses	(217,924)	(336,501)	(554,425)	(171,079)	(725,504)	183,821	(541,684)
Adjusted EBITDA	96.094	121,799	217,893	57,366	275,259	0	275,259
Margin	30.6%	26.6%	28.2%	25.1%	27.5%		33.7%
Other non reccurent expenses	0	(6,352)	(6,352)	0	(6,352)	0	(6,352)
EBITDA	96.094	115.447	211.541	57,366	268.907	0	268.907
Margin	30.6%	25.2%	27.4%	25.1%	26.9%		32.9%
Depreciation	(42,726)	(83,352)	(126,078)	0	(126,078)	0	(126,078)
Operating Income	53,367	32,095	85,462	57,366	142,829	0	142,829
Margin	17.0%	7.0%	11.1%	25.1%	14.3%		17.5%

The FSTAY Portfolio occupancy was 61.6% compared to 54.6% for the Non-FSTAY Portfolio (7 percentage points higher). At the same time, the average rate for the FSTAY Portfolio was 1.4% higher than the average rate of \$1,049 for the Non-FSTAY Portfolio, while RevPAR showed a 14.5% variation in favor of the FSTAY Portfolio.

The Adjusted EBITDA margin of the FSTAY Portfolio was 4.0 percentage points higher than that of the Non-FSTAY Portfolio.

Page **8** of **23**









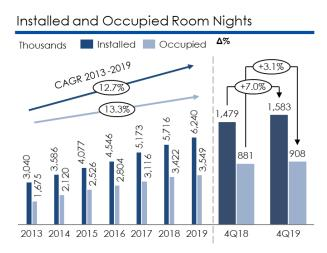


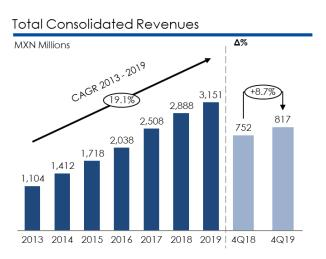
Consolidated Financial Results (IFRS Figures)

Income Statement Highlights (Thousands of Pesos)	4Q19	4Q18	4Q19 vs 4Q18 % Change	12M19	12M18	12M19 vs 12M18 % Change
Rooms in Operation	17,227	16,789	2.6%	17,227	16,789	2.6%
Revenues from Hotel Operation	772,318	697,033	10.8%	2,966,411	2,694,866	10.1%
Revenues from Hotel Management	44,625	54,473	18.1%	184,213	192,636	4.4%
Total Revenues	816,943	751,506		3,150,624	2,887,502	9.1%
Operating Income	142,829	181,353	-21.2%	520,678	630,801	-17.5%
Operating Income Margin	17.5%	24.1%	-665 bps	16.5%	21.8%	-532 bps
Adjusted EBITDA	275,259	264,397	4.1%	995,565	1,000,836	-0.5%
Adjusted EBITDA Margin	33.7%	35.2%	-149 bps	31.6%	34.7%	-306 bps
EBITDA	268,907	261,243	2.9%	982,357	992,060	-1.0%
EBITDA Margin	32.9%	34.8%	-185 bps	31.2%	34.4%	-318 bps
Net Income	22,510	102,859	-78.1%	65,213	279,696	-76.7%
Net Margin	2.8%	13.7%	-1,093 bps	2.1%	9.7%	-762 bps

Revenues

During the 4Q19 total revenues increased by 8.7%, from \$751.5 million in 4Q18 to \$816.9 million in 4Q19. Revenue growth mainly came from an increase in the number of Occupied Room Nights due to new hotel openings, and a 3.9% increase in the ADR as a result of the price management initiative that the Company implemented this quarter.





Page **9** of **23**

CITY CENTRO

city express **Suites**.

CITY EXPRESS PLUS,





Costs and Expenses

Total costs and expenses rose 17.8%, from \$566.9 million in 4Q18 to \$667.8 million in 4Q19. This increase was primarily due to the growth in Installed Room Nights and a higher density per Occupied Room Nights, which increased by 6.0% when compared to the same period of the previous year. This quarter the Company generated energy expenditure savings of more than 18% as a result of the Clean Energy Supply Contract for 95% of the portfolio of fully owned, co-invested and leased hotels.

Administration and sales expenses were \$130.9 million in 4Q19, 9.5% more than the same period the previous year.

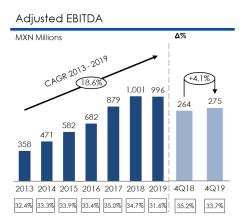
Operating Income

Operating income for 4Q19 was \$142.8 million, compared to \$181.4 million for the fourth quarter of 2018. This represents a 21.2% decrease over the period, due to an 11.8% increase in costs and expenses from hotel operations and a 57.8% increase in depreciation from new hotel openings and the capitalization of earnings pursuant to IFRS Standard 16. As a result, the operating income margin contracted by 665 bps, from 24.1% in 4Q18 to 17.5% in 4Q19.

EBITDA and Adjusted EBITDA

During 4Q19, EBITDA and Adjusted EBITDA increased by 2.9% and 4.1%, respectively, compared to 4Q18. EBITDA reached \$268.9 million, representing an EBITDA margin of 32.9%. Adjusted EBITDA reached \$275.3 million, representing an Adjusted EBITDA margin of 33.7%.

Since adopting the accounting rules related to IFRS 16 in 1Q19, the company's EBITDA and Adjusted EBITDA recognize the effect of capitalizing a portion of income



as a cost benefit and its corresponding depreciation increase. These effects are consolidated in the Hotel Operating Costs and Expenses lines the Depreciation line, respectively.

Hoteles City Express calculates Adjusted EBITDA by adding to Operating Income depreciation expenses and non-recurring expenses related to hotel openings. Adjusted EBITDA is a useful measure that Hoteles City Express uses to compare its performance with that of other companies, thereby facilitating an analysis of its consolidated performance during different periods by eliminating from its operating results the impact of specific, non-recurring expenses related to hotel openings.

city express **Suites**.





Page 10 of 23



Comprehensive Financing Costs

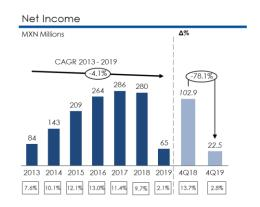
The Comprehensive Financing Costs reached \$114.7 million in 4Q19 as a result of the disbursements from bank financing lines for hotel developments over the last twelve months.

The net financial liabilities increased from \$4,281.1 million in 4Q18 to \$5,322.8 million in 4Q19, amounting to a 24.3% increase. The Cash and Cash Equivalents position decreased by 12.8%, from \$1,102.1 million in 4Q18 to \$961.5 million in 4Q19. The combination of the above caused the net cost of financing¹ to increase from \$61.0 million in 4Q18 to \$107.2 million in 4Q19. Lastly, the net foreign exchange result at the end of 4Q19 presented a loss of \$7.5 million, as a result of a lower valuation of the capital positions of the subsidiaries in Chile and Colombia. This effect did not cause any cash outflow for the Company.

Since 2Q19, and due to adoption of accounting rules under IFRS 16, Comprehensive Financing Costs recognize the proportional effect of capitalizing revenues as an incremental cost in interest paid. This effect is recognized in the Interest Paid line of the income statement.

Net Income

Net Income reached \$22.5 million in 4Q19, compared to \$102.9 million in 4Q18. Majority Net Income for the quarter reached \$21.9 million.



Financial Position and Leverage

Balance Sheet Highlights		As of December	December 31, 2019 vs December 31, 2018	
(Thousands of Pesos)	31, 2019	31,2018	% Change	
Cash and Equivalents	961,512	1,102,112	-12.8%	
Financial Debt ⁽¹⁾	5,322,812	4,281,118	24.3%	
Net Debt	4,361,300	3,179,005	37.2%	

1. Excludes \$35.1 million of interest payable as of December 31, 2019 and \$18.4 million as of December 31, 2018.







¹ Net financing cost is calculated as interest paid minus interest earned

At the end of 4Q19, the Company had \$961.5 million in Cash and Cash Equivalents, a decrease of 12.8% compared to the end of December 2018. This is a result of disbursements for hotel developments.

Interest payable on net debt with financial institutions increased 37.2% versus the end of December 2018, reaching \$4,3613 million. Of this, \$242.0 million is due in the next 12 months and \$177.7 million is denominated in a foreign currency. During 4Q19, the company made debt payments of \$90.7 million.

As of December 31, 2019, Hoteles City Express had a Total Debt to Total Assets ratio of 34.0% and a Net Debt to EBITDA ratio of 4.4x. The Company is in compliance with all its financial obligations.

Breakdown of Productive Fixed Assets

In order to explain the process of planning and managing growth over the coming years, the Company shows different levels of assets in Total Assets.

At the end of the quarter, the Company had a land reserve with a historical cost of approximately \$756.9 million. It also had building work in progress, active remodeling and land assigned to such works with a value of \$1,913.3 million. Productive assets or gross fixed assets for hotels in operation reached approximately \$12,409.9 million. At the end of 4Q19, within the productive asset portfolio, 80% of the total properties belonged to Established Hotels and the remaining 20% to Unestablished Hotels.

Cash Flow Generation and Use of Share Repurchase Program

In the fourth quarter of 2019, Hoteles City Express generated \$189.9 million in Net Cash Flow from operating activities. \$577.4 million was invested in the acquisition of property, equipment and to make leasehold improvements, compared to \$830.7 million invested in the same quarter of the previous year. Net Cash Flow from financing activities was \$158.1 million, compared to \$614.1 million in 4Q18.

In 4Q19, the Company allocated \$6.0 million to its share repurchase program, representing approximately 348,200 shares.

It should be noted that shares acquired through the Company's share repurchase program are recorded under Stockholders' Equity, and therefore continue to be part of total shares outstanding. The number of shares outstanding has not been modified since the 2017 Annual Shareholders' Meeting. In addition, due to the method used to record these shares, the Company is able to sell the shares in the market without any restrictions whatsoever and at a price determined by the market on each trading day.

CITY CENTRO





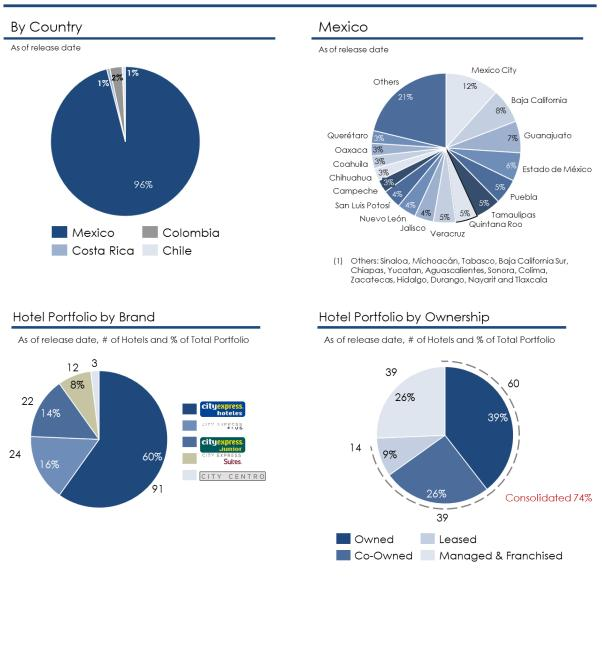


Page 12 of 23

cityexpress hoteles

Portfolio of Hotel Assets

At the end of 4Q19, Hoteles City Express had an inventory of 152 hotels with presence in 30 states and over 70 cities in Mexico, as well as four in Colombia, one in Costa Rica and another in Chile. The composition of the hotel portfolio is presented below:



Hotel Portfolio by Geographic Location

CITY CENTRO

CITY EXPRESS Suites.





Page 13 of 23

cityexp



Hotel Development

Hoteles City Express has a development plan focused on areas with attractive market dynamics and strong demand. Currently, more than 30 projects, mainly in Mexico, are under construction or are in the advanced stages of obtaining permits and licenses.

The Company's Development Plan is described below.

Hotel Number	Development Pipeline	Hotel	Brand	Investment Scheme	Opening	Rooms	Location	Development Stage
148	1	Ce CDMX Tlalpan	City express	Managed	1Q19	96	Ciudad de México	Open
149	2	Ce Tapachula	City express	Owned	1Q19	117	Chiapas	Open
150	3	Ce CDMX La Villa	City express	Managed	2Q19	106	Ciudad de México	Open
151	4	CP Chihuahua	City express Plus	Franchise	2Q19	122	Chihuahua	Open
152	5	CC San Luis Potosí	City Centro	Owned	4Q19	70	San Luis Potosí	Open
153	6	Ce Guaymas	City express	Co-Owned	1Q20	114	Sonora	Open
154	7	CP Guadalajara Providencia	City express Plus	Owned	1Q20	155	Jalisco	Under Construction
155	8	CP Mexicali	City express Plus	Owned	1Q20	146	Baja California	Under Construction
156	9	CP San Luis Potosí	City express Plus	Co-Owned	1Q20	139	San Luis Potosí	Under Construction
157	10	CP Mérida Siglo XXI	City express Plus	Co-Owned	2Q20	136	Yucatán	Under Construction
158	11	Ce Cancún Aeropuerto Centralia	City express	Owned	3Q20	137	Quintana Roo	Under Construction
159	12	Ce Monterrey San Nicolás	City express	Owned	2Q20	149	Monterrey	Under Construction
160	13	Ce Guadalajara Chapalita	City express	Co-Owned	2Q21	148	Jalisco	To Begin Construction
161	14	CP Guadalajara La Minerva	City express Plus	Owned	2Q21	162	Jalisco	To Begin Construction
162	15	Ce Guadalajara Centro	City express	Owned	2Q21	113	Jalisco	To Begin Construction
163	16	CC Puebla	City Centro	Owned	2Q21	57	Puebla	To Begin Construction
164	17	CP Ciudad Juárez	City express Plus	Owned	3Q21	154	Chihuahua	To Begin Construction
165	18	Ce CDMX Anzures	City express	Owned	4Q21	112	Ciudad de México	Under Construction
		Total				2,233		

In addition to the Development Plan, the Company is contemplating opening six more hotels under the Administration and Franchise Scheme. The operation of these hotels is estimated to start in 2020, assuming that the owners comply, both in time and form, with the development calendar.

Page **14** of **23**

cityexp









Environmental, Social and Economic Sustainability

Hoteles City Express has the following Sustainability Policy:

"To be a catalyst for positive economic, social and environmental impacts in each one of the communities where we operate, incorporating innovation and comprehensive development thereof through long-term value creation."

All of Hoteles City Express' hotels have been built to meet international certification standards. The following are some of the most important sustainability and social responsibility certifications that have been granted to Hoteles City Express:

- <u>LEED-EB-O&M Certification</u>: granted by the United States Green Building Council (USGBC). To date, the following hotels currently have the following certification: LEED Gold for the City Express hotels in Reynosa, Saltillo, and León; LEED Silver for the City Express hotels in San Luis Potosí, Puebla Centro, Monterrey Santa Catarina, Playa del Carmen, Puebla Angelópolis, Los Mochis, and Cd. Juárez; and LEED Certification for City Express hotels in Guadalajara, Irapuato and Querétaro.
- <u>EDGE (Excellence in Design for Greater Efficiencies)</u>: a certification system created by the World Bank International Financial Corporation (IFC). Hoteles City Express was the first company in the world to receive a green building EDGE certification for its City Express Hotel in Villahermosa. This certification was also awarded to the City Express Hotels in Santa Fe, Durango, Querétaro Jurica, Costa Rica and City Suites Santa Fe. In January 2015, the Company obtained three additional certifications for the City Express Junior Ciudad del Carmen, City Express Irapuato Norte and City Express Junior Puebla Autopista hotels, with estimated savings of 50% in energy, 45% in water use, and 36% in efficient construction materials, when compared to similar properties.
- <u>Biosphere Responsible Tourism Certification</u>: was created by the Responsible Tourism Institute (ITR to use the acronym in Spanish). Hoteles City Express is the first company in the world that has begun the process to certify all of the hotels within its chain. Currently, 80 Hoteles City Express hotels have been certified.
- <u>Sustainable Water Hotel Award</u>: granted by members of the Alliance for Water Sustainability in Tourism, encouraging better environmental practices in water use and care. Hoteles City Express has won this award for the renovation for five of its hotels. These are the City Express Plus EBC Reforma, the City Express Buenavista, the City Express Mérida, the City Express Villahermosa and the City Express Paraiso Tabasco.
- <u>Distinctive "S" Sustainability Guarantee</u>: the Ministry of Tourism, in collaboration with EarthCheck and the Rainforest Alliance recognizes Hoteles City Express for good sustainable practices in line with sustainability criteria outlined by the World Tourism Organization (WTO). Eight hotels have won this distinction: City Express Mérida, City Express Suites Puebla Autopista, City Express San Luis Potosí Universitaria, City Express Irapuato Sur, City Express Suites Anzures, City Express Manzanillo, City Express Cananea and City Express Zacatecas.





Page **15** of **23**



- <u>Socially Responsible Company Award</u>: an award granted by the Mexican Center for Philanthropy, ranks Hoteles City Express as one of the best companies for corporate governance, company quality of life, environmental commitment and social engagement in Mexico, with a score placing it 35% higher than all other applicants for the fifth consecutive year.
- <u>Adherence to the UN Global Compact</u>: by complying with the UN Global Compact, the Company has become part of a global commitment to 10 universally accepted principles relating to human rights, labor standards, environmental conservation and anti-corruption.
- <u>Adherence to the National Code of Conduct for the Protection of Children</u> <u>and Adolescents in the Travel and Tourism Sector</u>: currently, Hoteles City Express has 138 properties that have signed and implemented this code of conduct, committing to measures that prevent sexual and labor exploitation of children and adolescents within the tourism sector.
- <u>Inclusion in the S&P/BMV IPC Sustainable Index</u>: for the third year in a row, Hoteles City Express (HCITY.MX) has been listed as part of the S&P/BMV IPC Sustainable Index. Hoteles City Express is the only hotel chain to form part of the index. This was achieved through a strategy focused on generating economic, social and environmental value. The Company also follows strict practices in business ethics and corporate governance, key factors for global investors that contribute to an increased trading liquidity.

Regarding Corporate Social Responsibility, Hoteles City Express focuses on high-impact projects that generate value for society and increase social and economic well-being within the communities in which it operates. The Company therefore focuses on initiatives related to both entrepreneurship and social cohesion that generate sustainable long-term benefits.

One initiative on this front is a work inclusion program that incorporates hiring people with hearing disabilities. It began in the northern part of the country, and demonstrates Hoteles City Express' desire to drive change and improve the countries where it is present.

For more information on Hoteles City Express initiatives, please visit: <u>www.cityexpress/en/sustainability</u>

Page **16** of **23**

cityexpre







Conference Call Details:

Hoteles City Express will host a conference call to further discuss these results:

Date: Thursday, February 13th, 2020
Time: 11:00am EST / 10:00am CST
Dial-In: USA toll free: 1-877-407-0789 / International toll free: 1-201-689-8562 Mexico toll free: 01-800-522-0034 Please ask to be connected to the Hoteles City Express call.

Webcast: http://public.viavid.com/index.php?id=137841

A replay of the conference will be available for 7 days

USA toll free: 1-844-512-2921 / International toll free: 1-412-317-6671 Mexico toll free: 01-800-522-0034 Passcode: 13698460

About Hoteles City Express:

Hoteles City Express is the leading and fastest-growing limited-service hotel chain in Mexico, in terms of number of hotels, number of rooms, geographic presence, market share and revenues. Founded in 2002, Hoteles City Express specializes in offering high-quality, comfortable and safe lodging at affordable prices via a limited-service hotel chain geared mainly towards domestic business travelers. With 153 hotels located in Mexico, Costa Rica, Colombia and Chile, Hoteles City Express operates five distinct brands: City Express, City Express Plus, City Express Suites, City Express Junior and City Centro, to serve different segments of its target market. In June 2013, Hoteles City Express completed its IPO and began trading on the Mexican Stock Exchange under the ticker symbol "HCITY" furthermore, on October 8, 2014, Hoteles City Express completed a follow on with the aim of accelerating its growth in new hotels in the next few years.

HCITY has formal coverage, notes and analytical assessments by the following financial institutions and analysts: Actinver (Pablo Duarte), Bank of America Merrill Lynch (Carlos Peyrelongue), ITAU BBA (Enrico Trotta), J.P. Morgan (Adrián Huerta), Morgan Stanley (Nikolaj Lippman), Signum Research (Armando Rodriguez) and Monex (Brian Rodríguez).

For further information, please visit our website: <u>https://cityexpress.com/en/investors/</u>

Disclaimer:

The information presented in this report contains certain forward-looking statements and information regarding Hoteles City Express, S.A.B. de C.V. and its subsidiaries (jointly, "the Company"), which are based on the understanding of its management, as well as assumptions and information currently available to the Company. These statements reflect the Company's current vision regarding future events and are subject to certain risks, factors of uncertainty and assumptions. Many factors may cause the results, performance or current achievements of the Company to be materially different with respect to any future result, performance or accomplishment of the Company that might be included, expressly or implicitly, within such forward-looking statements, including, among other things: changes in general economic and/or political conditions, governmental and commercial changes at the global level and in the countries in which the Company does business, changes in interest rates and inflation, exchange rate volatility, changes in business strategy and various other factors. If one or more of these risks or uncertainty factors should materialize, or if the assumptions used prove to be incorrect, actual results could differ materially from those described herein as anticipated, estimated or expected. The Company does not intend to assume, and does not assume any obligation whatsoever to update these forward looking statements.

-Financial Tables Follow-

CITY CENTRO

city express **Suites**.





Page **17** of **23**



Consolidated Income Statement

Consolidated Income Statement (Thousands of Pesos)	4Q19	4Q18	4Q19 vs 4Q18 % Change	12M19	12M18	12M19 vs 12M18 % Change
Total Revenues						
Revenues from Hotel Operation	772,318	697,033	10.8%	2,966,411	2,694,866	10.1%
Revenues from Hotel Management	44,625	54,473	(18.1%)	184,213	192,636	(4.4%)
Total Revenues	816,943	751,506	8.7%	3,150,624	2,887,502	9.1%
Costs and expenses						
Hotel operating costs and expenses ⁽¹⁾	410,699	367,449	11.8%	1,645,038	1,428,731	15.1%
Selling and administrative expenses	130,985	119,660	9.5%	510,022	457,936	11.4%
Depreciation and amortization ⁽²⁾	126,078	79,889	57.8%	461,679	361,258	27.8%
Total Costs and Expenses	667,762	566,998	17.8%	2,616,739	2,247,923	1 6.4 %
Expenses assoc, with new hotel openings	6,352	3,155	101.3%	13,207	8,776	50.5%
Operating Income	142,829	181,353	-21.2%	520,678	630,801	-17.5%
Operating Income Margin (%)	17.5%	24.1%	-665 bps	16.5%	21.8%	-532 pbs
Adjusted EBITDA	275,259	264,397	4.1%	995,565	1,000,836	-0.5%
Adjust ed EBITDA Margin (%)	33.7%	35.2%	-149 bps	31.6%	34.7%	-306 pbs
EBITDA	268,907	261,243	2.9%	982,357	992,060	-1.0%
EBITDA Margin (%)	32.9%	34.8%	-185 bps	31.2%	34.4%	-318 pbs
Finance income	(20,260)	(10,191)	98.8%	(89,766)	(50,746)	76.9%
Finance costs ⁽³⁾	127,454	71,144	79.1%	503,649	297,673	69.2%
Effects of valuation of financial instruments	0	0	NM	0	0	NM
Exchange result, net	7,498	5,837	28.5%	25,279	48,266	(47.6%)
Financial Expenses	114,692	66,790	71.7%	439,162	295,193	48.8%
Profit before income tax	28,137	114,563	(75.4%)	81,516	335,609	(75.7%)
Income tax expense	5,627	11,704	(51.9%)	16,303	55,913	(70.8%)
Net Income for the Period	22,510	102,859	(78.1%)	65,213	279,696	(76.7%)
Net Majority Income	21,905	96,129	(77.2%)	127,683	278,337	(54.1%)

(1) Includes a benefit of \$30.1 million for lease capitalization derived from the adoption of IFRS 16 this quarter and a benefit of \$70.4 million as of December 2019.

(2) Includes incremental depreciation of \$16.6 million for lease capitalization derived from the adoption of IFRS 16 this quarter and incremental depreciation of \$34.4 million as of December 2019.

(3) Includes the incremental financial cost of \$17.9 million for lease capitalization derived from the adoption of IFRS 16 this quarter and a cost of \$44.5 million as of December 2019.



Junior

cityexpress

city express **Suites**.







Consolidated Balance Sheet

Consolidated Palance Sheet			December 31, 2019 vs
Consolidated Balance Sheet	As of December 31, 2019	As of December 31, 2018	December 31, 2018
(Thousands of Pesos)	2017	2010	% Change
Cash and equivalents	961,512	1,102,112	(12.8%)
Trade receivables, net	231,098	219,372	5.3%
Recoverable taxes	548,988	421,587	30.2%
Prepaid expenses	132,519	88,910	49.0%
Total Current Assets	1,874,117	1,831,981	2.3%
Property, equipment and leasehold improvements	13,045,487	11,816,842	10.4%
Right of Use (net of amortization)	397,008	0	NM
Trust Investments	36,146	0	NM
Guarantee deposits	2,898	2,898	0.0%
Accounts Receivables	13,143	27,378	(52.0%)
Other assets	62,432	51,031	22.3%
Derivative financial instruments	0	2,410	(100.0%)
Deferred income tax	341,178	224,134	52.2%
Total Long Term Assets	13,898,292	12,124,693	14.6%
Total Assets	15,772,409	13,956,674	13.0%
Liabilities			
Current Liabilities:			
Bank loans and accrued interests	242,083	479,616	(49.5%)
Trade accounts payable	145,970	125,311	16.5%
Other taxes and accrued expenses	200,531	190,639	5.2%
Other Liabilities	80,280	16,450	388.0%
Income tax payable	62,346	93,193	(33.1%)
Direct employee benefits	24,995	26,562	(5.9%)
Current Liabilities from Lease Capitalizations	27,697	0	NM
Total Current Liabilities	783,902	931,770	(15.9%)
Long-term debt	5,115,877	3,819,932	33.9%
Deferred revenues	16,759	12,811	30.8%
Other Liabilities	155,992	159,749	(2.4%)
Employee benefits	3,416	2,408	41.9%
Derivative financial instruments	48,851	0	NM
Deferred income tax	250,892	210,949	18.9%
Liabilities from Lease Capitalizations	449,710	0	NM
Total Long Term Liabilities	6,041,497	4,205,849	43.6%
Total Liabilities	6,825,399	5,137,619	32.9%
Equity			
Equity Attributable to the Owners of the Entity			
Issued capital	5,865,393	5,903,527	(0.6%)
Retained earnings	1,872,548	1,795,160	4.3%
Other Comprehensive Income	(127,485)	(50,814)	150.9%
Total Equity Attributable to the Owners of the Entity	7,610,456	7,647,873	(0.5%)
Non-controlling interests	1,336,554	1,171,182	14.1%
Total Equity	8,947,010	8,819,055	1.5%
Total Liabilities + Equity	15,772,409	13,956,674	13.0%

Page **19** of **23**

cityexpress. Junior

CITY EXPRESS Suites,







Consolidated Cash Flow Statement

Consolidated Cash Flow Statement				
(Thousands of Pesos)	4Q19	4Q18	12M19	12M18
Profit before income tax	28,137	114,564	81,516	335,609
Operating Activities				
Depreciation	109,519	79,889	427,273	361,258
Loss on disposal of equipment	(397)	3,012	2,583	28,771
Finance income	(20,260)	(10,191)	(89,765)	(50,746)
Finance costs	127,454	71,144	503,649	297,672
Gain) Loss on Valuation of Financial Instruments	31,082	(4,353)	(11,739)	(7,066)
Expenses Related to Payments Based on Stocks	(12,454)	(15,900)	(3,828)	(3,094)
Unrealized foreign currency fluctuations	(27,793)	(6,630)	(45,300)	(52,618)
	235,289	231,536	864,389	909,788
Changes in Working Capital:				
Trade receivables	31,703	(4,209)	2,510	(137,527)
Recoverable taxes	(52,882)	(65,703)	(68,196)	(131,948)
Prepaid expenses, net	13,238	102,372	(43,613)	(7,934)
Trade and other payables	(266)	(21,099)	20,659	(24,009)
Accrued Expenses, others and taxes to be paid	(25,639)	(82,026)	77,671	19,693
Employee benefits	3,446	(410)	(710)	4,999
ncome tax and business flat tax paid	(14,966)	(10,641)	(81,970)	(27,148)
Net Cash Flows from Operating Activities	189,923	149,820	770,740	605,914
nvesting Activities:				
Payments for property, equipment and leasehold	(559,244)	(828,328)	(1,758,987)	(2,346,595)
Assets available for sale	0	0	0	0
rust Investments	(36,146)	0	(36,146)	0
Other assets	(2,282)	(12,569)	(11,401)	(24,706)
Finance income received	20,260	10,191	89,765	50,746
Net Cash Flows used in Investing Activities	(577,412)	(830,706)	(1,716,769)	(2,320,555)
Financing Activities:				
Proceeds from the issuance of equity instruments	(8,626)	(12,806)	0	(0)
Proceeds from contributions rec. from non-controlling interests	(120,382)	(207,138)	(3,828)	19,408
Non Controlling Interest decrease	1.777	71,453	1,777	35,929
Non Controlling Interest Dividends	(2,088)	(18,381)	(5,365)	(27,715)
Proceeds for future capital increases	232,606	282,869	233,959	282,869
Repurchase of shares	(6,057)	(12,360)	(34,305)	(48,511)
inance cost paid	(129,717)	(68,046)	(520,366)	(302,354)
Proceeds from short- and long-term borrowings	270,250	844,049	2,820,250	2,792,049
Repayment of borrowings	(79,597)	(265,537)	(1,733,256)	(1,173,087)
Hedging Valuation Effects	0	0	0	0
Payments to acquire non-controlling interests	0	0	0	0
let Cash Flows used in Financing Activities	158,165	614,103	758,866	1,578,587
let increase (decrease) in cash and equivalents	(229,324)	(66,783)	(187,163)	(136,054)
Cash at the beginning of the period	1,151,425	1,173,711	1,102,112	1,190,624
Effects of exchange rate changes on the balance of cash held	39,412	(4,816)	46,563	47,542
n foreign currencies and effects of balances of foreign	961,512	1,102,112	961,512	1,102,112
—	-	<u> </u>		

Page **20** of **23**

cityexpress. Junior

city express **Suites**.







Hotel Inventory

1 Softilio City Express Owned May 03 120 Son Like Potois 2 Son Like Noto City Express Owned Oct 03 112 Operations 3 Monterey Sonto Catavina City Express Owned Oct 03 121 Operations 2005 City Express Owned Dec-03 120 Operations 2005 City Express Owned Dec-03 120 Operations 4 Pueblo City Express Owned Dec-04 124 Pueblo 7 Fuebola City Express Monterey Sonto City Express Monterey Sonto City Express Nor-04 104 Conductor 10 Insuration City Express Owned Nor-04 104 Conductor 11 Insuration City Express Owned Nor-04 104 Connoutlos 12 Concolin City Express Leoned Mar/05 104 Tomonulpos 13 Incontifion City Express Leoned Mar/05 104 Tomonulpos 14 Lotal City Express Connol City Express Connol 104 15 Councilopion City Express Cowned Jul	Number	Hotel	Brand	Investment Scheme	Opening	Rooms	Location
3 Monterey Sonta Catatina Clify Express Owned Nov43 121 Guardian 5 León Clify Express Owned Dec/33 120 Guandjuato 2003 - Sef - Sef - Sef 6 Anzures Clify Express Owned Apr.44 2.4 Clidad de Mélco 7 Puebla Clify Express Owned Aug.44 107 Tamaulipas 7 Clidad Juáñez Clify Express Owned Aug.44 114 Chindan 10 Iraguato Clify Express Owned Nov.43 104 Chindan 12 Cancun Clify Express Owned Apr.45 80 Jalitico 13 Tapatitifián Clify Express Managed Apr.45 80 Jalitico 14 Cutal Culifiérez Clify Express Co-Owned Mar.46 104 Chinuahua 15 Querétara Clify Express Co-Owned Nov.46	1	Saltillo	City Express	Owned	May-03	120	Coahuila
4 Queréforo City Express Owned Nov43 121 Queréforo 2003 City Express Owned Dec43 120 Guandjuito 2003 City Express Nov44 24 Puebla 6 Anzures City Express Noved May04 124 Puebla 7 Puebla City Express Owned May04 124 Puebla 8 Nuevo Laredo City Express Owned May04 104 Clandal Juáre 9 Ciudad Juárez City Express Owned Oct44 114 Chhuchuo 10 Inguinto City Express Owned Nov43 104 Guandijato 2004	2	San Luis	City Express	Owned	Jul-03	120	San Luis Potosí
5 León City Express Owned Pac-B3 120 Guanajuzto 6 Anzures City Express Owned Apr.04 2.6 Cituda de Mécio 7 Puebla City Express Non-Qad 124 Puebla 8 Nueve Laredo City Express Owned Aug-04 107 Tamaulipas 9 Citada Juácez City Express Owned Oct-04 114 Chinavalua 10 Iraguato City Express Owned Nov-04 104 Guanajuzto 2004 - - 1.061 Tamaulipas Chinavalua City Express Owned Apr.05 80 Jolico 13 Tapatititán City Express Comonthe Dec.05 124 Chiapos 2005 - - Nor.64 104 Chinavalua 14 Chiapos City Express Comonthe Dec.06 117 Baja California 15 Querétaro City Express Owned Jon.47	3	Monterrey Santa Catarina	City Express	Owned	Oct-03	105	Nuevo León
2003 State State State 4 Anzures Clip Express Managed Apr-04 7.6 Cludded Médico 7 Puebla Clip Express Managed Aug-04 107 Tamaulijons 9 Cluddol Juórez Clip Express Owned Oct-04 114 Chinkonhua 10 regulato Clip Express Owned Nev-04 104 Guandializato 2004 Clip Express Owned Nev-04 104 Guandializato 2014 Clip Express Owned Nev-04 104 Guandializato 11 Reynosa Clip Express Cowned Nev-05 80 Julico 12 Cancin Clip Express Fonchie Dec-05 45 Quardetaria 13 Gepolition Clip Express Fonchie Dec-05 45 Quardetaria 14 Lindra Chinkohua Clip Express Cowned Nor-06 104 Chinkohua 14 Lindra	4	Querétaro	City Express	Owned	Nov-03	121	Querétaro
6 Anzures City Express Owned Any-04 24 Cludad de Mésico 7 Puebla City Express Owned Aug-04 107 Tomaulipos 9 Citodad Judrez City Express Owned Nov-04 104 Chitoda-Uadrez 100 Vragueta City Express Owned Nov-04 104 Canunhonbus 120 Cancun City Express Owned Nov-04 104 Canunhonbus 121 Cancun City Express Menoged Apr-05 80 Jatico 123 Caucital Guilérez City Express Menoged Apr-05 80 Jatico 124 Chiuptas City Express Converted Nov-06 124 Chiuptas 126 Chiutahua City Express Co-Owned Jul-06 124 Chiuptas 126 Chiutahua City Express Owned Dec-06 117 Bigia California 127 Caucdalgara City Express Owned Dec-06 141 Estado de Mésico 128 CReforma <td>5</td> <td>León</td> <td>City Express</td> <td>Owned</td> <td>Dec-03</td> <td>120</td> <td>Guanajuato</td>	5	León	City Express	Owned	Dec-03	120	Guanajuato
7 Puebla City Epress Owned MoryO4 124 Puebla 8 Nurve Urardo City Epress Owned Oct-04 114 Chinuchua 9 Ciudad Juárez City Epress Owned Oct-04 114 Chinuchua 2004		2003				586	
8 Nuevo Larsdo City Epress Owned Aug-04 107 Tamauljas 10 Irapuato City Epress Owned Nov-04 104 Guanajuato 2004 City Epress Owned Feb-05 104 Tamauljaps 11 Repatitión City Epress Leated Mor-05 128 Quittone Roo 12 Cancain City Epress Leated Apr-05 80 Jalisco 13 Leated ano City Epress Managed Apr-05 80 Jalisco 2005 City Epress Owned Dec-05 14 Chity Apress 14 Liatal Guittána City Epress Owned Jul-06 144 Chity Apres 2005 City Epress Owned Jul-06 144 Lataico City Epress Cowned Jul-06	6	Anzures	City Express Suites	Leased	Apr-04	26	Ciudad de México
9 Cludad Juárez Citry Express Owned Oct 04 114 Chihunhua 2004 Citry Express Owned Nov-04 1061 Guanquinto 2004 Citry Express Owned Nov-04 1061 Guanquinto 11 Renoso Citry Express Man-05 128 Quintana Roo 13 Tepathifan Citry Express Man-05 124 Chihado 14 Tudia Guiferez Citry Express Man-05 124 Chihado 2005	7	Puebla	City Express	Owned	May-04	124	Puebla
10 Inspirate City Express Owned Nov-04 104 Guanglusto 2004 City Express Avende Feb-05 104 Tamoulipas 11 Reynosa City Express Avende Avende 80 Jalisco 12 Cancun City Express Managed Avende 80 Jalisco 13 fepcifitian City Express Managed Avende 80 Jalisco 14 fuxito Guiferez City Express Owned Dec-05 45 Queretaro 2005 Converted Dec-06 104 Chinahua 15 Guerétaro City Express Co-Owned Nov-06 124 Tamoulipas 18 famgico City Express Co-Owned Dec-06 141 Estado de Médico 2006 City Express Co-Owned Jau-07 70 Ciudad de Médico 21 ESC Reforma City Express Co-Owned Apr-07 120 Sonora	8	Nuevo Laredo	City Express	Managed	Aug-04	107	Tamaulipas
2004 1.061 11 Reynosa City Express Owned Feb-05 104 Tamoulipas 12 Concun City Express Leased Managed Apr-05 128 Quintana Roo 13 Tegatitián City Express Franchise Dec-05 124 Quintana Roo 2005 City Express Owned Dec-05 45 Quintana Roo 2005 City Express Owned Dec-06 114 Caladidajara City Express Owned Dec-06 114 Lalaisco 2005 City Express Owned Dec-06 117 Balacialis City Express Owned Dec-06 117 Balacialis California 21 Mexicalis City Express Owned Dec-06 117 Balacialis California 21 Baragentes Sur City Express Owned Dec-07 120 Sonora 210ca City Express Owned Jan-07 70 Cluanaljuato	9	Ciudad Juárez	City Express	Owned	Oct-04	114	Chihuahua
11 Reynosa City Express Owned Feb-05 104 Tamoulposs 12 Cancun City Express Leased Managed Apr-05 128 Quintan Roo 13 Tepatitián City Express Franchise Dec-05 124 Chiappas 14 tualto Guilérrez City Express Guintan Roo 43 Queréfaro 2005 City Express Owned Dec-05 43 Queréfaro 2005 Convend Mar-06 104 Chihuahua 16 Chihuahua City Express Co-Owned Nor-06 124 Jamisco 18 Tampico City Express Owned Dec-06 141 Estado de México 2006 Convend Jan-07 70 Cludad de México 2006 2173 2006 City Express Co-Owned Jan-07 70 Cludad de México 21 EBC Reforma City Express Leased Mary07 104 Guanajuato 22 Catrazcoalcos City Express Leased Mary07 118	10	Irapuato	City Express	Owned	Nov-04	104	Guanajuato
12 Concun City Express Leased March 25 128 Quintana Roo 13 Tepatifikin City Express Franchise Dec-05 124 Chiapaa 15 Querétara City Express Suites Owned Dec-05 45 Querétara 2005		2004				1,061	
13 Tepatifilán City Express Managed Apr-05 80 Jolisco 14 fund outliérrez City Express Franchise Dec-05 124 Chiapoas 15 Querétaro City Express Suites Owned Dec-05 14 Chiapoas 16 Chihuahua City Express Co-Owned Mar-06 104 Chihuahua 17 Guadalajara City Express Co-Owned Nov-06 124 Jamilioa 18 Tampico City Express Owned Dec-06 117 Baja California 10 Toluca City Express Owned Dec-06 114 Estada de México 2006 2006 2007 70 Ciudad de México Sonara 21 EBC Reforma City Express Co-Owned Apr-07 120 Sonara 22 Hermosilio City Express Co-Owned Apr-07 104 Guaracruz 24 Insurgentes Sur City Express Co-Owned Apr-07 105 Ciudad de México 25 Coatzacco	11	Reynosa		Owned	Feb-05	104	Tamaulipas
14 Turdia Guthierez City Express Franchise Dec-05 124 Chiopos 15 Querétoro City Express Owned Dec-05 45 Querétoro 2005 City Express Co-Owned Mar-06 104 Chinuchua 16 Chinuchua City Express Co-Owned Mar-06 124 Tarmaulicos 17 Guadatojaro City Express Owned Nov-06 124 Tarmaulicos 18 Tarmpico City Express Owned Dec-06 117 Baja Califonia 20 Toluca City Express Owned Jan-07 70 Cludad de México 21 EBC Reforma City Express Lossed May-07 104 Guanajuato 22 Hermosillo City Express Lossed May-07 109 Estado de México 23 Celaya City Express Lossed May-07 109 Estado de México 24 Insurgentes Sur City Express	12	Cancun	City Express	Leased	Mar-05	128	Quintana Roo
15 Queréforo City Express Suites Owned Dec-05 45 Queréforo 2005 Implementation City Express Co-Owned Mar-06 104 Chihuahua 17 Guadalajara City Express Co-Owned Jul-06 145 Jalisco 18 Tampico City Express Co-Owned Nov-06 124 Tamaulpas 19 Mexicoli City Express Owned Dec-06 117 Boja California 2005 City Express Owned Dec-06 117 Boja California 2006 City Express Co-Owned Jan-07 70 Cludad de México 2014 Ibuca City Express Co-Owned Jan-07 120 Sonara 21 EBC Reforma City Express Co-Owned Jul-07 159 Cludad de México 23 Celaya City Express Co-Owned Jul-07 118 Veracruz 24 Insurgentes Sur City Express Leosed Dec-07 109 Estado de México 25 Coatzaccoalcos City Express Managed Jun-08 110 Sinataa 27 Toluca City Express Managed Jun-08	13	Tepatitlán	City Express	Managed	Apr-05	80	Jalisco
2005 1542 16 Chihuahua City Express Co-Owned Mar-06 104 Chihuahua 17 Guadalojara City Express Co-Owned Nov-06 124 Tamaulipas 18 Tampico City Express Owned Nov-06 124 Tamaulipas 20 Toluca City Express Owned Dec-06 117 Baja Califonia 20 Toluca City Express Owned Dec-06 141 Estado de México 2006 2006 2.173 Ciudad de México Sonora Sonora 21 EBC Reforma City Express Locaed Apr-07 120 Sonora 23 Celaya City Express Locaed May-07 118 Veracruz 26 Tojuca City Express Locaed Dec-07 109 Estado de México 2007 City Express Locaed Feb-08 106 Estado de México 21 Express City Express Co-Owned Nov-08 119 Michoacán 2007 City Exp	14	Tuxtla Gutiérrez	City Express	Franchise	Dec-05	124	Chiapas
16 Chihuahua City Express Co-Owned Mar-06 104 Chihuahua 17 Guadalajara City Express Co-Owned Jul-06 145 Jalisco 18 Tampilco City Express Co-Owned Nov-06 124 Tamaulipas 19 Mexicali City Express Owned Dec-06 117 Baja California 2006 21/3 Caluda de México 21/3 Caluda de México 2006 21/73 Ciudad de México 21/3 21 EBC Reforma City Express Co-Owned Apr-07 100 Guanajuato 23 Celaya City Express Leased May-07 114 Guanajuato 24 Insurgentes Sur City Express Leased Dec-07 109 Estado de México 25 Coatraccoalcos City Express Leased Feb-08 106 Estado de México 2007 28 MazaTán City Express Franchise Jul-08 60 Michaacán 21 Funca City Express Owned Nov-08	15		City Express Suites	Owned	Dec-05		Querétaro
17 Guadalajara Citly Express Co-Owned Jul-06 145 Jalisco 18 Tampico Citly Express Co-Owned Dec-06 117 Baja California 20 Toluca Citly Express Owned Dec-06 1141 Estado de México 2006 2006 21/73 Cludad de México 21/73 21 EBC Reforma Citly Express Owned Jan-07 70 Cludad de México 22 Hermosillo Citly Express Co-Owned Apr-07 120 Sonara 23 Celaya Citly Express Leased May-07 104 Guanajuato 24 Insurgentes Sur Citly Express Co-Owned Aug-07 118 Veracruz 26 Tepozotlán Citly Express Co-Owned Aug-07 118 Veracruz 26 Teozacacacco Citly Express Maraged Jul-08 100 Sinala 27 Toluca Citly Express Managed Jul-08 60 Mcraaruz 27 Toluca Citly Express		2005				1,542	
18 Tampico City Express Co-Owned Nov-06 124 Tamaulipas 19 Mexicali City Express Owned Dec-06 117 Baja California 2006 City Express Owned Dec-06 141 Estada de México 21 EEC Reforma City Express Co-Owned Apr-07 70 Ciudad de México 22 Hermosillo City Express Co-Owned Apr-07 120 Sonora 23 Celaya City Express Leased Moy-07 164 Guanajuato 24 Insurgentes Sur City Express Leased Pec-07 195 Ciudad de México 25 Coatzacoalcos City Express Leased Feb-08 106 Estado de México 2007 City Express Managed Jun-08 110 Sinalaa 28 Mazatitán City Express Managed Jun-08 110 Sinalaa 31 Puebla Angelópolis City Express Managed Dec-08 131 Baja California 32 Tauona Kia Ci	16	Chihuahua	City Express	Co-Owned	Mar-06	104	Chihuahua
19 Mexicali City Express Owned Dec-06 117 Baja California 20 Toluca City Express Owned Dec-06 141 Estado de México 21 EBC Reforma City Express Owned Jan-07 70 Ciudad de México 22 Hermosillo City Express Cowned Apr-07 120 Sonora 23 Celaya City Express Leased May-07 104 Guanajuato 24 Insurgentes Sur City Express Leased Jul-07 159 Ciudad de México 25 Coatzaccoalcos City Express Leased Dec-07 109 Estado de México 2007 2007 2853 Co-Owned Jul-08 60 Michaacán 24 Kazaro Cárdenas City Express Franchise Jul-08 60 Michaacán 25 Cazaro Cárdenas City Express Owned Nov-08 119 Michaacán 26 Ity Express Owned Dec-08 131 Baja California 31 Puebla Angelépolis <td>17</td> <td>Guadalajara</td> <td>City Express Plus</td> <td>Owned</td> <td>Jul-06</td> <td>145</td> <td>Jalisco</td>	17	Guadalajara	City Express Plus	Owned	Jul-06	145	Jalisco
20 Toluca City Express Owned Dec-06 141 Estado de México 2006 2,173 2,173 2,173 2,173 2,173 21 EBC Reforma City Express Co-Owned Apr-07 70 Ciudad de México 22 Hermosillo City Express Leased May-07 104 Guangijato 24 Insurgentes Sur City Express Leased May-07 118 Veracruz 25 Cotatzacoalicos City Express Co-Owned Aug-07 118 Veracruz 26 Tepozotitán City Express Leased Dec-07 109 Estado de México 2007 283 2007 2,853 2007 2,853 2007 27 Toluca City Express Managed Jun-08 110 Sinaloa 29 Morelia City Express Franchise Jul-08 60 Michoacán 31 Puebla Angelópolis City Express Owned Nov-08 118 Puebla 31 Tipacra Cárdenas City Express Owned Dec-08 121 Guangijato 33 Siloo City Express Owned Dec-08 131 <t< td=""><td>18</td><td>Tampico</td><td>City Express</td><td>Co-Owned</td><td>Nov-06</td><td>124</td><td>Tamaulipas</td></t<>	18	Tampico	City Express	Co-Owned	Nov-06	124	Tamaulipas
2006 2.173 21 EBC. Reforma City Express Owned Jan-07 70 Ciudad de México 22 Hermosilio City Express Co-Owned Apr-07 120 Sonora 23 Celaya City Express Leased May-07 104 Guanajuato 24 Insurgentes Sur City Express Leased May-07 118 Veracruz 25 Coatzacoalcos City Express Leosed Dec-07 109 Estado de México 2007 2.853 City Express Managed Jun-08 110 Sinaloa 27 Toluca City Express Managed Jun-08 106 Estado de México 28 Mazatlán City Express Managed Jun-08 10 Sinaloa 30 Lázaro Cárdenas City Express Co-Owned Nov-08 119 Michoacán 31 Puebla Angelópolis City Express Owned Dec-08 121 Guanajuato 32 Tijuana Río City Express Suites Owned Dec-08 <td< td=""><td>19</td><td>Mexicali</td><td>City Express</td><td>Owned</td><td>Dec-06</td><td>117</td><td>Baja California</td></td<>	19	Mexicali	City Express	Owned	Dec-06	117	Baja California
21 EBC Reforma City Express Owned Jan-07 70 Ciudad de México 22 Hermosillo City Express Leased May-07 120 Sonora 23 Celaya City Express Leased May-07 164 Guanajuato 24 Insurgentes Sur City Express Co-Owned Jul-07 159 Ciudad de México 25 Coatzaccoalcos City Express Co-Owned Aug-07 118 Veracruz 26 Tepozatián City Express Leased Dec-07 109 Estado de México 28 Mazatlán City Express Managed Jun-08 110 Sinaloa 29 Morelia City Express Managed Jun-08 110 Sinaloa 30 Lázaro Cárdenas City Express Co-Owned Nov-08 118 Puebla 32 Tijuana Río City Express Managed Dec-08 121 Guanajuato 33<	20	Toluca	City Express	Owned	Dec-06	141	Estado de México
22 Hermosillo City Express Co-Owned Apr-07 120 Sonora 23 Celaya City Express Leased May-07 104 Guanajuato 24 Insurgentes Sur City Express Development Jul-07 159 Ciudad de México 26 Tepozotlán City Express Leased Dec-07 109 Estado de México 2007 Z007 Z007 2.853 Leased Dec-07 109 Estado de México 28 Mazatlán City Express Managed Jun-08 110 Sinalaa 29 Marelia City Express Owned Nov-08 118 Puebla 30 Lázaro Cárdenas City Express Owned Nov-08 118 Puebla 31 Puebla Angelépolis City Express Oor-Owned Nov-08 118 Puebla 32 Tijuana Río City Express Owned Dec-08 121 Guanajuato 33 Silao City Express Owned Dec-08 131 Baja California 33		2006				2,173	
23 Celaya City Express Leased May-07 104 Guanajuato 24 Insurgentes Sur City Express Devended Jul-07 159 Ciudad de México 25 Coatzaccoalcos City Express Leased Dec-07 109 Estado de México 2007 2007 2833 City Express Leased Dec-07 109 Estado de México 2007 2007 2833 City Express Managed Jun-08 110 Sinaloa 27 Toluca City Express Managed Jun-08 100 Estado de México 28 Mazatlón City Express Owned Nov-08 119 Michoaccán 30 Lázaro Cárdenas City Express Owned Nov-08 118 Puebla 31 Puebla Angelópolis City Express Owned Dec-08 121 Guanajuato 32 Tijuana Río City Express Owned Dec-08 121 Guanajuato 33 Silao City Express Owned Dec-08 121 Guanajuato <td>21</td> <td>EBC Reforma</td> <td>City Express</td> <td>Owned</td> <td>Jan-07</td> <td>70</td> <td>Ciudad de México</td>	21	EBC Reforma	City Express	Owned	Jan-07	70	Ciudad de México
24 Insurgentes Sur City Express Plus Owned Jul-07 159 Ciudad de México 25 Coatzacoalcos City Express Leased Dec-07 109 Estado de México 26 Tepozotión City Express Leased Dec-07 109 Estado de México 27 Toluca City Express Managed Jun-08 110 Sinaloa 29 Mazatión City Express Managed Jun-08 110 Sinaloa 29 Morelia City Express Franchise Jul-08 60 Michoaccán 30 Lázaro Cárdenas City Express Owned Nov-08 118 Puebla 21 Tjuana Río City Express Owned Dec-08 121 Guangiuato 31 Puebla City Express Owned Dec-08 131 Baja California 33 Silao City Express Owned Dec-08 121 Guangiuato 34 Toluca City Express Owned Dac-09 137 Ciudad de México 35 Mona	22	Hermosillo	City Express	Co-Owned	Apr-07	120	Sonora
25CoalzacoalcosCity ExpressCo-OwnedAug-07118Veracruz26TepozotlánCity ExpressLeosedDec-07109Estado de México2072.85327TolucaCity Express JuniorLeasedFeb-08106Estado de México28MazatlánCity ExpressManagedJun-08110Sinaloa29MoreliaCity ExpressFranchiseJul-0860Michoacán30Lázaro CárdenasCity ExpressOwnedNov-08118Puebla31Puebla AngelópolisCity ExpressCo-OwnedNov-08118Puebla33SilaoCity ExpressOwnedDec-08131Baja California33SilaoCity ExpressOwnedDec-08121Guanajuato34TolucaCity ExpressOwnedDec-08166Nuevo León20083.87535Manterrey AeropuertoCity ExpressOwnedJan-09103Hidalgo37MexicaliCity ExpressManagedMar-09104Baja California38TulaCity ExpressOwnedJun-09109Zacatecas39Los MochisCity ExpressOwnedJun-09103Hidalgo39Los MochisCity ExpressManagedJun-09103Hidalgo39Los MochisCity ExpressManagedJun-0	23	Celaya	City Express	Leased	May-07	104	Guanajuato
26 Tepozotlán Citý Express Leased Dec-07 109 Estado de México 2007 2,853 27 Toluca City Express Junior Leased Feb-08 106 Estado de México 28 Mazatlán City Express Managed Jun-08 110 Sinaloa 29 Morelia City Express Franchise Jul-08 60 Michoacán 30 Lázaro Cárdenas City Express Owned Nov-08 118 Puebla 31 Puebla Angelópolis City Express Owned Nov-08 118 Puebla 32 Tijuana Río City Express Owned Dec-08 121 Guanajuato 33 Silao City Express Owned Dec-08 91 Estado de México 2008 Silao City Express Owned Jan-09 137 Ciudad de México 34 Toluca City Express Owned Jan-09 103 Hidalgo	24	Insurgentes Sur	City Express Plus	Owned	Jul-07	159	Ciudad de México
2007 City Express Junior Leased Feb-08 106 Estado de México 28 Mazatlán City Express Managed Jun-08 110 Sinaloa 29 Morella City Express Franchise Jul-08 60 Michoacán 30 Lázaro Cárdenas City Express Co-Owned Nov-08 119 Michoacán 31 Puebla Angelópolis City Express Co-Owned Nov-08 118 Puebla 32 Tijuana Río City Express Managed Dec-08 121 Guanajuato 33 Silao City Express Owned Dec-08 91 Estado de México 34 Toluca City Express Owned Dec-08 91 Estado de México 35 Monterrey Aeropuerto City Express Owned Dec-08 166 Nuevo León 36 El Angel City Express Managed Man-09 103 Hidalgo 37 Mexicali City Express Managed Jun-09 124 Sinaloa 38 Tula	25	Coatzacoalcos	City Express	Co-Owned	Aug-07	118	Veracruz
27TolucaCity Express JuniorLeasedFeb-08106Estado de México28MazattánCity ExpressManagedJun-08110Sinaloa29MoreliaCity ExpressFranchiseJul-0860Michoacán30Lázaro CárdenasCity ExpressOwnedNov-08119Michoacán31Puebla AngelópolisCity ExpressCo-OwnedNov-08118Puebla32Tijuana RioCity ExpressOwnedDec-08121Guanajuato33SilaoCity ExpressOwnedDec-08121Guanajuato34TolucaCity ExpressOwnedDec-0819Estado de México35Monterrey AeropuertoCity ExpressOwnedDec-0810Nevo León2008City Express PlusOwnedJan-09137Ciudad de México36El AngelCity Express JuniorOwnedJan-09103Hidalgo38TulaCity ExpressManagedJun-09104Boja California38TulaCity ExpressManagedJun-09104Boja California39Los MochisCity ExpressManagedJun-09104Boja California40ZacatecasCity ExpressManagedJun-09124Sinaloa41Tijuana OtayCity ExpressLeasedSep-09124Veracruz42VeracruzCity ExpressLeasedSep-09106 </td <td>26</td> <td>Tepozotlán</td> <td>City Express</td> <td>Leased</td> <td>Dec-07</td> <td>109</td> <td>Estado de México</td>	26	Tepozotlán	City Express	Leased	Dec-07	109	Estado de México
28MazatlánCitý ExpressManagedJun-08110Sinaloa29MoreliaCitý ExpressFranchiseJul-0860Michoacán30Lázaro CárdenasCitý ExpressOwnedNov-08119Michoacán31Puebla AngelópolisCitý ExpressCo-OwnedNov-08118Puebla32Tijuana RíoCitý ExpressOwnedDec-08131Baja California33SilaoCitý ExpressOwnedDec-08121Guanajuato34TolucaCitý ExpressOwnedDec-0891Estado de México200820083.8753.8753.8753.87536El AngelCitý ExpressOwnedJan-09137Ciudad de México37MexicaliCitý ExpressOwnedJan-09104Baja California38TulaCitý ExpressOwnedJan-09103Hidalga39Los MochisCitý ExpressOwnedJun-09104Baja California40ZacatecasCitý ExpressManagedJun-09109Zacatecas41Tijuana OtayCitý ExpressLeasedSep-09107Coahuila42VeracruzCitý ExpressOwnedDec-09107Cacatecas43Saltillo SurCitý ExpressOwnedDec-09106Quintana Roo44CancunCity ExpressOwnedDec-09107Cacatecas45 <td< td=""><td></td><td></td><td></td><td></td><td></td><td></td><td></td></td<>							
29MoreliaCity ExpressFranchiseJul-0860Michoacán30Lázaro CárdenasCity ExpressOwnedNov-08119Michoacán31Puebla AngelópolisCity ExpressCo-OwnedNov-08118Puebla32Tijuana RíoCity ExpressManagedDec-08131Baja California33SilaoCity ExpressOwnedDec-08121Guanajuato34TolucaCity ExpressOwnedDec-08166Nuevo León35Monterey AeropuertoCity Express SuitesOwnedDec-08166Nuevo León2008City Express PlusOwnedJan-09137Ciudad de México36El AngelCity Express PlusOwnedJan-09103Hidalgo38TulaCity ExpressManagedMar-09103Hidalgo39Los MochisCity ExpressOwnedJun-09109Zacatecas41Tijuana OtayCity ExpressLeasedSep-09124Veracruz42VeracruzCity ExpressOwnedDec-09107Cachulia44CancunCity ExpressJun-09106Quintana Roo2009City ExpressOwnedDec-09107Cachulia45TiaquepaqueCity Express JuniorLeasedFeb-10107Jalisco46Ciudad JuárezCity ExpressOwnedMar-10128Chihuahua45 <t< td=""><td></td><td>Toluca</td><td>City Express Junior</td><td>Leased</td><td>Feb-08</td><td></td><td>Estado de México</td></t<>		Toluca	City Express Junior	Leased	Feb-08		Estado de México
30Lázaro CárdenasCitý ExpressOwnedNov-08119Michoacán31Puebla AngelópolisCity ExpressCo-OwnedNov-08118Puebla32Tijuana ŘíoCity ExpressManagedDec-08131Baja California33SilaoCity ExpressOwnedDec-08121Guanajuato34TolucaCity ExpressOwnedDec-0891Estado de México35Monterrey AeropuertoCity ExpressOwnedDec-08166Nuevo León200820083,8753,87536El AngelCity Express PlusOwnedJan-09137Ciudad de México37MexicaliCity ExpressManagedMar-09103Hidalgo38TulaCity ExpressOwnedJun-09124Sinaloa40ZacatecasCity ExpressManagedJun-09134Baja California41Tijuana OtayCity ExpressManagedJun-09134Baja California42VeracruzCity ExpressLeasedSep-09124Veracruz43Saltillo SurCity ExpressOwnedDec-09107Cadhulia44CancunCity ExpressOwnedNov-09106Quintana Roo2009UeracruzCity Express JuniorLeasedFeb-10107Jalisco45TlaquepaqueCity ExpressCo-OwnedMar-10118Veracruz46<	28		City Express	Managed		110	Sinaloa
31Puebla AngelópolisCity ExpressCo-OwnedNov-08118Puebla32Tijuana RíoCity ExpressManagedDec-08131Baja California33SilaoCity ExpressOwnedDec-08121Guanajuato34TolucaCity Express SuitesOwnedDec-0891Estado de México35Monterrey AeropuertoCity Express SuitesOwnedDec-08166Nuevo León200820083,87536El AngelCity Express PlusOwnedJan-09137Ciudad de México37MexicaliCity Express JuniorOwnedFeb-09104Baja California38TulaCity ExpressManagedMar-09103Hidalgo39Los MochisCity ExpressManagedJun-09124Sinaloa40ZacatecasCity ExpressManagedJun-09134Baja California41Tijuana OtayCity ExpressLeasedSep-09124Veracruz42VeracruzCity ExpressLeasedSep-09107Coahuila44CancunCity ExpressJuniorLeasedNov-09106Quintana Roo2009City Express JuniorLeasedFeb-10107JaliscoJalisco45TlaquepaqueCity Express JuniorLeasedFeb-10107Jalisco46Ciudad JuárezCity Express JuniorLeasedFeb-10107Jalisco<	29	Morelia	City Express	Franchise	Jul-08	60	Michoacán
32Tijuana RioCity ExpressManagedDec-08131Baja California33SilaoCity ExpressOwnedDec-08121Guanajuato34TolucaCity ExpressOwnedDec-0891Estado de México35Monterrey AeropuertoCity ExpressOwnedDec-08146Nuevo León200838753875387538753875387536El AngelCity ExpressOwnedJan-09137Ciudad de México37MexicaliCity ExpressManagedMar-09103Hidalgo38TulaCity ExpressManagedJun-09124Sinaloa39Los MochisCity ExpressManagedJun-09109Zacatecas41Tijuana OtayCity ExpressManagedJun-09134Baja California42VeracruzCity ExpressLeasedSep-09124Veracruz43Saltillo SurCity ExpressOwnedDec-09107Coahuila44CancunCity ExpressOwnedNov-09106Quintana Roo2009City Express JuniorLeasedNov-09107Jalisco45TlaquepaqueCity ExpressCo-OwnedMar-10128Chihuahua46Cludad JuárezCity ExpressCo-OwnedMar-10118Veracruz48NogalesCity ExpressOwnedNov-10109San Luis Potosí		Lázaro Cárdenas	City Express	Owned	Nov-08		Michoacán
33SilaoCity ExpressOwnedDec-08121Guanajuato34TolucaCity Express SuitesOwnedDec-0891Estado de México35Monterrey AeropuertoCity ExpressOwnedDec-08166Nuevo León20083,87536El AngelCity Express PlusOwnedJan-09137Ciudad de México37MexicaliCity Express JuniorOwnedFeb-09104Baja California38TulaCity ExpressManagedMar-09103Hidalgo39Los MochisCity ExpressOwnedJun-09124Sinaloa40ZacatecasCity ExpressManagedJun-09109Zacatecas41Tijuana OtayCity ExpressManagedSep-09124Veracruz42VeracruzCity ExpressOwnedDec-09107Codhula44CancunCity ExpressOwnedDec-09107Cachula44CancunCity Express JuniorLeasedNov-09106Quintana Roo2009Age2345TaguepaqueCity Express JuniorLeasedNov-09108Quintana Roo45TlaquepaqueCity Express JuniorLeasedFeb-10107Jalisco4646Ciudad JuárezCity Express JuniorLeasedFeb-10107Jalisco45TlaquepaqueCity Express JuniorOwnedMar-1		e .	City Express	Co-Owned			
34TolucaCity Express SuitesOwnedDec-0891Estado de México35Monterrey AeropuertoCity ExpressOwnedDec-08166Nuevo León20083.87536El AngelCity Express PlusOwnedJan-09137Ciudad de México37MexicaliCity Express JuniorOwnedFeb-09104Baja California38TulaCity ExpressManagedMar-09103Hidalgo39Los MochisCity ExpressOwnedJun-09124Sinalloa40ZacatecasCity ExpressManagedJun-09109Zacatecas41Tijuana OtayCity ExpressLeasedSep-09124Veracruz43Saltillo SurCity ExpressOwnedDec-09107Coahuila44CancunCity ExpressOwnedDec-09106Quintana Roo2009		Tijuana Río	City Express	Managed	Dec-08		Baja California
35Monterrey AeropuertoCity ExpressOwnedDec-08166Nuevo León20083,87536El AngelCity Express PlusOwnedJan-09137Ciudad de México37MexicaliCity Express JuniorOwnedFeb-09104Baja California38TulaCity ExpressManagedMar-09103Hidalgo39Los MochisCity ExpressManagedJun-09124Sinaloa40ZacatecasCity ExpressManagedJun-09134Baja California41Tijuana OtayCity ExpressLeasedSep-09124Veracruz43Saltillo SurCity ExpressOwnedDec-09107Coahuila44CancunCity ExpressOwnedMor-09124Veracruz45TlaquepaqueCity Express JuniorLeasedNov-09106Quintana Roo20094City Express JuniorLeasedFeb-10107Jalisco46Ciudad JuárezCity Express JuniorLeasedFeb-10107Jalisco46Ciudad JuárezCity ExpressCo-OwnedMar-10118Veracruz48NogalesCity ExpressOwnedNov-10109Sonora49San Luis Univ.City ExpressCo-OwnedDec-10109San Luis Potosí							•
20083,87536El AngelCity Express PlusOwnedJan-09137Ciudad de México37MexicaliCity ExpressJuniorOwnedFeb-09104Baja California38TulaCity ExpressManagedMar-09103Hidalgo39Los MochisCity ExpressOwnedJun-09124Sinaloa40ZacatecasCity ExpressManagedJun-09109Zacatecas41Tijuana OtayCity ExpressJuniorCo-OwnedJun-09134Baja California42VeracruzCity ExpressLeasedSep-09124Veracruz43Saltillo SurCity ExpressJuniorLeasedNov-09106Quintana Roo20092009City Express JuniorLeasedFeb-10107Jalisco45TlaquepaqueCity Express JuniorLeasedFeb-10107Jalisco46Ciudad JuárezCity ExpressCo-OwnedMar-10128Chihuahua47Poza RicaCity ExpressCo-OwnedMar-10118Veracruz48NogalesCity ExpressOwnedNov-10109San Luis Potosí49San Luis Univ.City ExpressCo-OwnedDec-10109San Luis Potosí		Toluca	City Express Suites	Owned	Dec-08		Estado de México
36El AngelCity Express PlusOwnedJan-09137Ciudad de México37MexicaliCity Express JuniorOwnedFeb-09104Baja California38TulaCity ExpressManagedMar-09103Hidalgo39Los MochisCity ExpressOwnedJun-09124Sinaloa40ZacatecasCity ExpressManagedJun-09109Zacatecas41Tijuana OtayCity ExpressManagedJun-09134Baja California42VeracruzCity ExpressLeasedSep-09124Veracruz43Saltillo SurCity ExpressOwnedDec-09107Coahuila44CancunCity Express JuniorLeasedNov-09106Quintana Roo2009VeracruzCity Express JuniorLeasedNov-09107Jalisco45TlaquepaqueCity Express JuniorLeasedMar-10128Chihuahua47Poza RicaCity ExpressCo-OwnedMar-10118Veracruz48NogalesCity ExpressOwnedNov-10109San Luis Potosí49San Luis Univ.City ExpressCo-OwnedNov-10109San Luis Potosí	35	, ,	City Express	Owned	Dec-08		Nuevo León
37MexicaliCity Express JuniorOwnedFeb-09104Baja California38TulaCity ExpressManagedMar-09103Hidalgo39Los MochisCity ExpressOwnedJun-09124Sinaloa40ZacatecasCity ExpressManagedJun-09109Zacatecas41Tijuana OtayCity ExpressManagedJun-09134Baja California42VeracruzCity ExpressLeasedSep-09124Veracruz43Saltillo SurCity ExpressLeasedSep-09107Coahuila44CancunCity ExpressOwnedDec-09107Coahuila44CancunCity Express JuniorLeasedNov-09106Quintana Roo2009City Express JuniorLeasedFeb-10107Jalisco45TlaquepaqueCity Express JuniorLeasedMar-10128Chihuahua47Poza RicaCity ExpressCo-OwnedMar-10118Veracruz48NogalesCity ExpressOwnedNov-10109San Luis Potosí49San Luis Univ.City ExpressCo-OwnedDec-10109San Luis Potosí							
38TulaCity ExpressManagedMar-09103Hidalgo39Los MochisCity ExpressOwnedJun-09124Sinaloa40ZacatecasCity ExpressManagedJun-09109Zacatecas41Tijuana OtayCity ExpressManagedJun-09134Baja California42VeracruzCity ExpressLeasedSep-09124Veracruz43Saltillo SurCity ExpressLeasedSep-09107Coahuila44CancunCity ExpressOwnedDec-09107Coahuila44CancunCity ExpressJuniorLeasedNov-09106Quintana Roo4,92345TlaquepaqueCity ExpressJuniorLeasedFeb-10107Jalisco45TlaquepaqueCity ExpressCo-OwnedMar-10128Chihuahua47Poza RicaCity ExpressCo-OwnedMar-10118Veracruz48NogalesCity ExpressOwnedNov-10109Sonora49San Luis Univ.City ExpressCo-OwnedDec-10109San Luis Potosí		•	, ,				
39Los MochisCity ExpressOwnedJun-09124Sinaloa40ZacatecasCity ExpressManagedJun-09109Zacatecas41Tijuana OtayCity ExpressManagedJun-09134Baja California42VeracruzCity ExpressLeasedSep-09124Veracruz43Saltillo SurCity ExpressLeasedDec-09107Coahuila44CancunCity ExpressOwnedDec-09106Quintana Roo20094,923City Express JuniorLeasedNov-09106Quintana Roo20094,923City Express JuniorLeasedFeb-10107Jalisco45TlaquepaqueCity Express JuniorOwnedMar-10128Chihuahua47Poza RicaCity ExpressCo-OwnedMar-10118Veracruz48NogalesCity ExpressOwnedNov-10109Sonora49San Luis Univ.City ExpressCo-OwnedDec-10109San Luis Potosí			, ,				· · · · · · · · · · · · · · · · · · ·
40ZacatecasCity ExpressManagedJun-09109Zacatecas41Tijuana OtayCity ExpressJuniorCo-OwnedJun-09134Baja California42VeracruzCity ExpressLeasedSep-09124Veracruz43Saltillo SurCity ExpressOwnedDec-09107Coahuila44CancunCity ExpressOwnedDec-09106Quintana Roo2009							-
41Tijuana OtayCity Express JuniorCo-OwnedJun-09134Baja California42VeracruzCity ExpressLeasedSep-09124Veracruz43Saltillo SurCity ExpressOwnedDec-09107Coahuila44CancunCity ExpressOwnedDec-09106Quintana Roo2009							
42VeracruzCity ExpressLeasedSep-09124Veracruz43Saltillo SurCity ExpressOwnedDec-09107Coahuila44CancunCity ExpressJuniorLeasedNov-09106Quintana Roo4,92345TlaquepaqueCity Express JuniorLeasedFeb-10107Jalisco46Ciudad JuárezCity Express JuniorOwnedMar-10128Chihuahua47Poza RicaCity ExpressCo-OwnedMar-10118Veracruz48NogalesCity ExpressOwnedNov-10109Sonora49San Luis Univ.City ExpressCo-OwnedDec-10109San Luis Potosí				•			
43Saltillo SurCity ExpressOwnedDec-09107Coahuila44CancunCity ExpressJuniorLeasedNov-09106Quintana Roo200920094,92345TlaquepaqueCity Express JuniorLeasedFeb-10107Jalisco46Ciudad JuárezCity Express JuniorOwnedMar-10128Chihuahua47Poza RicaCity ExpressCo-OwnedMar-10118Veracruz48NogalesCity ExpressOwnedNov-10109Sonora49San Luis Univ.City ExpressCo-OwnedDec-10109San Luis Potosí							
44CancunCity Express JuniorLeasedNov-09106Quintana Roo200920094,92345TlaquepaqueCity Express JuniorLeasedFeb-10107Jalisco46Ciudad JuárezCity Express JuniorOwnedMar-10128Chihuahua47Poza RicaCity ExpressCo-OwnedMar-10118Veracruz48NogalesCity ExpressOwnedNov-10109Sonora49San Luis Univ.City ExpressCo-OwnedDec-10109San Luis Potosí							
20094,92345TlaquepaqueCity Express JuniorLeasedFeb-10107Jalisco46Ciudad JuárezCity Express JuniorOwnedMar-10128Chihuahua47Poza RicaCity ExpressCo-OwnedMar-10118Veracruz48NogalesCity ExpressOwnedNov-10109Sonora49San Luis Univ.City ExpressCo-OwnedDec-10109San Luis Potosí							
45TlaquepaqueCity Express JuniorLeasedFeb-10107Jalisco46Ciudad JuárezCity Express JuniorOwnedMar-10128Chihuahua47Poza RicaCity ExpressCo-OwnedMar-10118Veracruz48NogalesCity ExpressOwnedNov-10109Sonora49San Luis Univ.City ExpressCo-OwnedDec-10109San Luis Potosí	44		City Express Junior	Leased	Nov-09		Quintana Roo
46Ciudad JuárezCity Express JuniorOwnedMar-10128Chihuahua47Poza RicaCity ExpressCo-OwnedMar-10118Veracruz48NogalesCity ExpressOwnedNov-10109Sonora49San Luis Univ.City ExpressCo-OwnedDec-10109San Luis Potosí							
47Poza RicaCity ExpressCo-OwnedMar-10118Veracruz48NogalesCity ExpressOwnedNov-10109Sonora49San Luis Univ.City ExpressCo-OwnedDec-10109San Luis Potosí	45		, ,				
48NogalesCity ExpressOwnedNov-10109Sonora49San Luis Univ.City ExpressCo-OwnedDec-10109San Luis Potosí			, ,				
49 San Luis Univ. City Express Co-Owned Dec-10 109 San Luis Potosí	47	Poza Rica	City Express	Co-Owned			Veracruz
		•					
2010 5,494	49	San Luis Univ.	City Express	Co-Owned	Dec-10		San Luis Potosí
		2010				5,494	

Page **21** of **23**

CITY CENTRO

CITY EXPRESS Suites.







4Q19 Earnings Report



Number	r Hotel	Brand	Investment Scheme	Opening	Rooms	Location
50	Minatitlán	City Express	Co-Owned	Mar-11	109	Veracruz
51	Mérida	City Express	Co-Owned	Apr-11	124	Yucatán
52	Torreón	City Express	Managed	May-11	115	Coahuila
53	Culiacan	City Express	Co-Owned	Jun-11	133	Sinaloa
54	Veracruz	City Express Junior	Leased	Jul-11	104	Veracruz
55	Aguascalientes	City Express	Owned	Aug-11	123	Aguascalientes
56	Buenavista	City Express	Managed	Sep-11	103	Ciudad de México
57	Playa del Carmen	City Express	Co-Owned	Sep-11	135	Quintana Roo
58	Puebla Autopista		Co-Owned	Oct-11	108	Puebla
58 59		City Express				
	Tuxtla Gutierrez	City Express Junior	Leased	Oct-11	106	Chiapas
60	Manzanillo	City Express	Owned	Nov-11	116	Colima
61	Ciudad del Carmen	City Express	Co-Owned	Dec-11	129	Campeche
	2011	011 F			6,899	
62	Ciudad Obregon	City Express	Owned	Jan-12	120	Sonora
63	Campeche	City Express	Owned	Apr-12	110	Campeche
64	San Luis Potosi	City Express Suites	Managed	Jul-12	120	San Luis Potosí
65	Villahermosa	City Express	Owned	Jul-12	155	Tabasco
66	Queretaro Jurica	City Express	Co-Owned	Sep-12	135	Querétaro
67	Durango	City Express	Co-Owned	Oct-12	120	Durango
68	San José	City Express	Owned	Nov-12	134	Costa Rica
69	Xalapa	City Express	Managed	Dec-12	126	Veracruz
70	Tijuana Insurgentes	City Express	Owned	Dec-12	127	Baja California
	2012				8,046	
71	Chetumal	City Express	Leased	Mar-13	109	Quintana Roo
72	Santa fe	City Express Plus	Co-Owned	Jun-13	159	Ciudad de México
73	Santa fe	City Express Suites	Co-Owned	Aug-13	39	Ciudad de México
74	Oaxaca	City Express	Managed	Oct-13	103	Oaxaca
75	Salina Cruz	City Express	Managed	Oct-13	116	Oaxaca
76	Patio Universidad	City Express Plus	Owned	Dec-13	124	Ciudad de México
77	La Paz	City Express	Owned	Dec-13	124	Baja California Sur
78	Puebla Autopista	City Express Junior	Co-Owned	Dec-13	113	Puebla
79	Cali	City Express Plus	Owned	Dec-13	127	Colombia
80	Cananea	City Express	Co-Owned	Dec-13	98	Sonora
81	Irapuato Norte		Co-Owned	Dec-13 Dec-13	122	
01	2013	City Express	CO-Owned	Dec-13	9,280	Guanajuato
00	Cd. Del Carmen Isla de Tris	City Everage Junior	Managod	Feb-14	109	Campacha
82		City Express Junior	Managed			Campeche
83	Cd. Del Carmen Aeropuerto	City Express Junior	Co-Owned	Feb-14	124	Campeche
84	Tehuacan Puebla	City Express	Managed	Mar-14	108	Puebla
85	Dos Bocas Tabasco	City Express	Co-Owned	May-14	108	Tabasco
86	Monterrey Norte	City Express	Managed	Aug-14	115	Nuevo León
87	D.F. Central de Abastos	City Express	Leased	Sep-14	135	Ciudad de México
88	Puebla Autopista	City Express Suites	Co-Owned	Sep-14	72	Puebla
89	Apizaco	City Express	Managed	Sep-14	104	Tlaxcala
90	Cd Victoria	City Express	Managed	Oct-14	108	Tamaulipas
91	Satélite	City Express Plus	Franchise	Oct-14	89	Ciudad de México
92	Monterrey Nuevo Sur	City Express Plus	Owned	Dec-14	138	Nuevo León
93	Matamoros	City Express	Owned	Dec-14	113	Tamaulipas
94	Salamanca	City Express	Owned	Dec-14	113	Guanajuato
				Dec 14	136	Tabasco
95	Villahermosa	City Express Junior	Owned	Dec-14	150	TUDUSCO
95		City Express Junior	Owned	Dec-14	10,852	labased
95 96	Villahermosa	City Express Junior City Express Plus	Owned	Apr-15		Baja California Sur
	Villahermosa 2014				10,852	
96	Villahermosa 2014 Los Cabos	City Express Plus	Owned	Apr-15	10,852 135	Baja California Sur
96 97	Villahermosa 2014 Los Cabos Los Cabos	City Express Plus City Express Suites	Owned Owned	Apr-15 Apr-15	10,852 135 28	Baja California Sur Baja California Sur
96 97 98	Villahermosa 2014 Los Cabos Los Cabos Tuxpan	City Express Plus City Express Suites City Express City Express Plus	Owned Owned Managed Owned	Apr-15 Apr-15 Jul-15 Jul-15	10,852 135 28 108	Baja California Sur Baja California Sur Veracruz
96 97 98 99 100	Villahermosa 2014 Los Cabos Los Cabos Tuxpan Guadalajara Palomar Guadalajara Aeropuerto	City Express Plus City Express Suites City Express City Express Plus City Express	Owned Owned Managed Owned Managed	Apr-15 Apr-15 Jul-15 Jul-15 Nov-15	10,852 135 28 108 113 118	Baja California Sur Baja California Sur Veracruz Jalisco Jalisco
96 97 98 99 100 101	Villahermosa 2014 Los Cabos Los Cabos Tuxpan Guadalajara Palomar Guadalajara Aeropuerto Piedras Negras	City Express Plus City Express Suites City Express City Express Plus City Express City Express City Express	Owned Owned Managed Owned Managed Owned	Apr-15 Apr-15 Jul-15 Jul-15 Nov-15 Dec-15	10,852 135 28 108 113 118 118 113	Baja California Sur Baja California Sur Veracruz Jalisco Jalisco Coahuila
96 97 98 99 100 101 102	Villahermosa 2014 Los Cabos Los Cabos Tuxpan Guadalajara Palomar Guadalajara Palomar Guadalajara Aeropuerto Piedras Negras D.F. Periférico Sur	City Express Plus City Express Suites City Express City Express Plus City Express City Express City Express City Express Plus	Owned Owned Managed Owned Managed Owned Owned	Apr-15 Apr-15 Jul-15 Jul-15 Nov-15 Dec-15 Dec-15	10,852 135 28 108 113 118 113 113 137	Baja California Sur Baja California Sur Veracruz Jalisco Jalisco Coahuila Ciudad de México
96 97 98 99 100 101 102 103	Villahermosa 2014 Los Cabos Los Cabos Tuxpan Guadalajara Palomar Guadalajara Aeropuerto Piedras Negras D.F. Periférico Sur Monterrey San Jerónimo	City Express Plus City Express Suites City Express City Express Plus City Express City Express City Express Plus City Express Plus	Owned Owned Managed Owned Managed Owned Owned Owned	Apr-15 Apr-15 Jul-15 Jul-15 Nov-15 Dec-15 Dec-15 Dec-15	10,852 135 28 108 113 118 113 113 137 149	Baja California Sur Baja California Sur Veracruz Jalisco Jalisco Coahuila Ciudad de México Nuevo León
96 97 98 99 100 101 102	Villahermosa 2014 Los Cabos Los Cabos Tuxpan Guadalajara Palomar Guadalajara Palomar Guadalajara Aeropuerto Piedras Negras D.F. Periférico Sur	City Express Plus City Express Suites City Express City Express Plus City Express City Express City Express City Express Plus	Owned Owned Managed Owned Managed Owned Owned	Apr-15 Apr-15 Jul-15 Jul-15 Nov-15 Dec-15 Dec-15	10,852 135 28 108 113 118 113 113 137	Baja California Sur Baja California Sur Veracruz Jalisco Jalisco Coahuila Ciudad de México

Page **22** of **23**

cityexpress. Junior

CITY EXPRESS Suites.







Number	Hotel	Brand	Investment Scheme	Opening	Rooms	Location
106	Aguascalientes Centro	City Express Junior	Managed	Apr-16	66	Aguascalientes
107	CD MX Aeropuerto	City Express	Managed	Apr-16	98	Ciudad de México
108	San Luis Potosí Centro	City Express Junior	Owned	Apr-16	128	San Luis Potosí
109	CDMX Alameda	City Express	Managed	Jul-16	112	Ciudad de México
110	Reynosa Aeropuerto	City Express	Owned	Jul-16	113	Tamaulipas
111	Tijuana	City Express Suites	Managed	Jul-16	79	Baja California
112	Santiago Aeropuerto	City Express	Co-Owned	Aug-16	142	Santiago, Chile
113	Toluca Zona Industrial	City Express Junior	Managed	Sep-16	92	Estado de México
114	Rosarito	City Express	Owned	Sep-16	113	Baja California
115	Zamora	City Express	Managed	Nov-16	114	Michoacán
116	Mundo E	City Express Plus	Leased	Dec-16	144	Estado de México
117	Bogotá Aeropuerto	City Express Plus	Owned	Dec-16	120	Bogotá, Colombia
118	Bogotá Aeropuerto	City Express Junior	Owned	Dec-16	116	Bogotá, Colombia
119	CDMX La Raza	City Express	Owned	Dec-16	127	Ciudad de México
120	Mérida Altabrisa	City Express Junior	Co-Owned	Dec-16	106	Yucatán
121	Querétaro Torre II	City Express Suites	Owned	Dec-16	44	Querétaro
122	CDMX	City Centro	Leased	Dec-16	44	Ciudad de México
	2016	,			13,625	
123	Celaya Galerías	City Express	Managed	Jan-17	127	Guanajuato
124	San Luis Potosí Zona Industrial	City Express Junior	Managed	May-17	122	San Luis Potosí
125	Puebla Angelópolis	City express junior	Co-Owned	Jul-17	122	Puebla
126	Altamira	City Express	Co-Owned	Jul-17	127	Tamaulipas
	Mérida (Ampliación)	City Express	Co-Owned	Jul-17	42	Yucatán
127	Puerto Vallarta	City Express Plus	Owned	Jul-17	126	Jalisco
128	Medellín	City Express Plus	Owned	Sep-17	141	Medellín, Colombia
129	Tuxtepec	City express junior	Managed	Sep-17	105	Oaxaca
130	Tijuana Otay	City express	Co-Owned	Dec-17	120	Baja California
131	León Centro de Convenciones	City express junior	Co-Owned	Dec-17	137	Guanajuato
132	Monterrey Lindavista	City express	Managed	Dec-17	130	Nuevo León
133	Oaxaca	City Centro	Co-Owned	Dec-17	103	Oaxaca
134	León Centro de Convenciones	City Express Plus	Co-Owned	Dec-17	132	Guanajuato
104	2017	City Express 1103	eo owned	Dec II	15,159	Codinajouro
135	Tepic	City Express	Managed	Jan-18	125	Nayarit
136	Atlixco	City Express	Franchise	Mar-18	108	Puebla
137	Comitán	City Express	Managed	Apr-18	105	Chiapas
138	Gustavo Baz	City Express	Managed	Jun-18	125	Ciudad de México
139	Cancun Aeropuerto	City Express Plus	Co-Owned	Oct-18	120	Quintana Roo
140	Cancun Aeropuerto	City Express Suites	Co-Owned	Oct-18	63	Quintana Roo
140	Interlomas	City Express Plus	Owned	Nov-18	141	Estado de México
142	Tampico	City Express Plus	Co-Owned	Nov-18	122	Tamaulipas
142	CDMX Sullivan	City Express Junior	Owned	Dec-18	96	CDMX
143	Mérida	City Express Plus	Co-Owned	Dec-18	135	Yucatán
144	Ensenada	City express	Co-Owned	Dec-18	133	Baia California
145	Ensenada	City Express Plus	Co-Owned Co-Owned	Dec-18	12/	Baja California
146	Tijuana		Owned	Dec-18	156	•
14/	2018	City Express Plus	Owned	Dec-10	16,716	Baja California
148	CDMX Tlalpan	City Express	Managed	Feb-19	96	CDMX
140	Tapachula	City Express	Owned	Mar-19	117	Chiapas
147	CDMX La Villa	City Express	Managed	Apr-19	106	CDMX
150	Chihuahua	City Express Plus	Franchise	Apr-19 Apr-19	106	Chihuahua
151	San Luis Potosí	City Centro	Owned	Api-19 Nov-19	70	San Luis Potosí
102	2019	City Cerino	Owned	1101-17	17,227	SULLEUIS FOLOSI
	2017				17,227	

Page **23** of **23**

cityexpress. Junior

city express **Suites**.



